Hierarchical Attention Network for Explainable Depression Detection on Twitter Aided by Metaphor Concept Mappings

Sooji Han*, Rui Mao*, and Erik Cambria

School of Computer Science and Engineering Nanyang Technological University

{sooji.han,rui.mao,cambria}@ntu.edu.sq

Abstract

Automatic depression detection on Twitter can help individuals privately and conveniently understand their mental health status in the early stages before seeing mental health professionals. Existing black-box methods for depression detection largely focus on improving classification performance. However, explaining model decisions is imperative in health research because decision-making can often be high-stakes and life-and-death. In this work, we propose a novel explainable model for depression detection on Twitter. It comprises a novel encoder combining hierarchical attention mechanisms and feed-forward neural networks. To support psycholinguistic studies, our model leverages metaphorical concept mappings as input in order to also detect implicit manifestations of depression.

1 Introduction

Depression is a serious health and social issue that afflicts many individuals in modern society and its prevalence is predicted to increase globally. People with depression are likely to express their feelings and mental states over their social media before seeing health professionals (Guntuku et al., 2017; Ansari et al., 2022). An automatic, efficient approach for depression identification is imperative to recommend adequate treatment, achieving remission and preventing relapse. Recent studies on automatic depression detection on social media (Gui et al., 2019; Lin et al., 2020; Ji et al., 2022; Zogan et al., 2021) have largely focused on achieving higher detection accuracy. However, it is impossible to explain and interpret those black-box models that rely on state-of-the-art (SOTA) deep learning techniques. The recent development of explainable AI emphasizes that it is crucial for health professionals to fully comprehend, monitor and trust the AI decision-making mechanisms.

People suffering from depression often use metaphors to describe their emotions and the experience of living with mental illness (Coll-Florit et al., 2021; Roystonn et al., 2021). In psychotherapy, metaphors are a pivotal tool for helping people with depression better understand themselves and their problems and facilitating effective communication between therapists and patients (Kopp, 2013; Siegelman, 1993). This is because metaphorical expressions implicitly reflect people's different ways of understanding the same target. Metaphor is not only a linguistic phenomenon, but also a reflection of cognitive mappings of source and target concepts (Lakoff and Johnson, 1980). Analyzing metaphor concept mappings (MCMs) helps us understand the inner world of people with depression. Metaphoric expressions associated with depression have been widely studied in psychology, particularly as a form of case studies (Roystonn et al., 2021; Coll-Florit et al., 2021). To the best of our knowledge, however, there has not been an automatic method that leverages MCM features extracted from a large corpus for depression detection. We are motivated to bridge the gap and offer better insights into automatic depression detection on social media and conceptual metaphor understanding. Furthermore, we argue that psychological and psycholinguistic research communities can benefit from automated, explainable tools for studying the relationship between depression and metaphors.

In this work, we propose an explainable framework¹ for depression detection on Twitter, called *Hierarchical Attention Network (HAN)*. We propose a novel attention-based encoder which allows HAN to learn important inputs for user-level binary classification (i.e., depressed and non-depressed users). To further improve the interpretability of depression detection, we introduce MCMs as an additional feature into the model.

^{*} These authors contributed equally.

¹The source code is available at https://github.com/senticnet/depression-detection

Health professionals and potential patients can use learned features (i.e., characteristics of depressive tweets and MCMs) as justification. We evaluate our model on a publicly available Twitter depression detection dataset (Shen et al., 2017) and show that HAN achieves the SOTA performance. It outperforms the strongest baseline (Zogan et al., 2021) by increasing an F1 score by 6.0% on average. Additionally, our newly proposed encoder outperforms several classical encoders. In particular, HAN improves LSTM (Hochreiter and Schmidhuber, 1997) (the most competitive benchmark encoder for our task) by 1.9% on a validation set with a quarter of the number of parameters of LSTM. Finally, we visualize and analyze examples of attention weights learned by HAN to demonstrate its explainability.

The main contributions of this work can be summarized as follows: (1) We propose an explainable model for depression detection on Twitter. Unlike most SOTA methods employing attention mechanisms at word level (Vaswani et al., 2017; Liu et al., 2021), our model employs context-level attention mechanisms to identify the relative importance of certain tweets and metaphors, which is crucial for filtering out less significant information in the final representation of contexts and justifying the outputs of the model. (2) We introduce MCMs as a feature to improve explainability and performance. This also helps a better understanding of the cognition of depressive individuals. (3) We demonstrate that HAN achieves outstanding performance and produces accurate and explainable results with a smaller number of training parameters than classical encoders via extensive experiments.

2 Related Work

Traditional studies on depression focus on social, psychological and biological factors, which are not often readily available. This paper mainly focuses on social media texts and machine-learning-based depression detection. Several studies in psychology have reported that conceptual metaphors are used to express and understand the experience of depression, but they are often used unconsciously and pass unnoticed. Research into metaphors can help better understand individuals with depression.

Depression Detection on Social Media. Zogan et al. (2021) proposed a model combining CNNs (LeCun et al., 1989) and BiGRUs (Deng et al., 2019) for learning users' behavior and textual

contents. For user behavior modeling, manually curated features, which are associated with emotions, domains, topics and social media metadata, were employed. Some research exploited sentiment analysis techniques for depression detection. Rao et al. (2020) proposed a hierarchical architecture leveraging gated units and CNNs to learn textual contents of social media posts and users' emotional states expressed in posts. Aragon et al. (2021) proposed an emotion-aware SVM-based model which learns emotional dynamics expressed in social media posts. Chiong et al. (2021) proposed 90 features, based on sentiment lexicons and textual contents and used them as input to depression detection classifiers. A recent trend is to exploit multimodal learning frameworks for depression detection (Gui et al., 2019; Chiu et al., 2021; Lin et al., 2020; Yang et al., 2018). Gui et al. (2019) proposed a multimodal multi-agent reinforcement learning model incorporating BiGRU and VGGNet (Simonyan and Zisserman, 2014) to learn texts and images posted by users on Twitter, respectively. Chiu et al. (2021) proposed a multimodal BiLSTM-based (Schuster and Paliwal, 1997) architecture jointly learning texts, images and temporal behaviors (i.e., time intervals between posts) on Instagram. Lin et al. (2020) proposed a multimodal model comprising a CNN and a BERT. It jointly learns representations of images and texts and fused them using a lowrank multimodal fusion method. Zhang et al. (2021) proposed a model combining BiLSTM and CNN based on metaphor features and text. However, their metaphor features are shallow, e.g., Part-of-Speech (PoS) tags and the number of metaphors.

Metaphor Understanding. Traditional metaphor studies on depression were mainly based on qualitative analysis and case studies (Roystonn et al., 2021; Coll-Florit et al., 2021). This is because of a lack of automatic tools that help psycholinguistic researchers parse and analyze metaphorical expressions from large corpora. Recently, automatic metaphor processing has achieved significant developments. Metaphors can be identified with sequence-tagging-based models (Mao et al., 2019; Choi et al., 2021; Chen et al., 2021; Mao and Li, 2021). Then, the identified metaphors can be interpreted by linguistic meanings (Bollegala and Shutova, 2013; Mao et al., 2018, 2021) or concept mappings (Mason, 2004; Shutova et al., 2017; Ge et al., 2022). Linguistic metaphor interpretation focuses on paraphrasing metaphors into their literal counterparts. For example, Mao et al. (2022a) proposed a system for metaphor identification and interpretation, called MetaPro. It can be used as a text pre-processing technique to achieve metaphor paraphrases from end to end. Thus, NLP techniques for downstream tasks, such as sentiment analysis (Mao et al., 2022a) or machine translation (Mao et al., 2018), can achieve better performance on the effectiveness of metaphor paraphrasing. However, Lakoff and Johnson (1980) argued that metaphor is not only a linguistic phenomenon, but also a reflection of humans' cognition. Given "this is the core2 of the matter", core implies "importance" (target) is "interiority" (source) (Lakoff et al., 1991). Thus, one can analyze the inner world of depressed people from their metaphoric expressions and the associated concept mappings, e.g., IMPORTANCE IS INTERIORITY.

In this paper, we identify several limitations of existing works on depression detection. Existing methods have largely focused on improving classification performance by using advanced encoders, features and deep architectures, while leaving model outputs inexplicable. The majority of SOTA methods are limited to textual contents of posts or rely on shallow features based on social media metadata. To our best knowledge, it is the first work incorporating MCMs into machinelearning-based depression detection on social media. Additionally, our model comprises contextlevel explainable encoders while word-level attention mechanisms have been widely employed in SOTA methods. This helps better understand how certain tweets and MCMs are used by depressed individuals, thereby justifying model predictions.

3 Methodology

3.1 Problem statement

In our task, a user (u_k) is represented as a set of tweets (\mathbb{X}_k) and a set of the associated MCMs (\mathbb{M}_k) in the tweets. Therefore, a set of users is denoted by $\mathbb{U} = \{u_1, \cdots, u_i\}$, where each user $u_k = [\mathbb{X}_k, \mathbb{M}_k]$. A set of a user's **tweet contents** is denoted by $\mathbb{X}_k = \{x_{k,1}, \cdots, x_{k,n}\}$ which contains n tweets. x is a tweet represented as a sequence of words. A set of a user's **MCMs** is denoted by $\mathbb{M}_k = \{m_{k,1}, \cdots, m_{k,s}\}$ which contains s mappings. m is an MCM that is represented as a sequence of "A IS B", where A is a target concept, B is a source concept, and IS a relation mapping A to

B. An example is "IMPORTANCE IS INTERIORITY". The task is to predict the most probable label (\hat{y}_k) for a user u_k , where $\hat{y}_k \in \{0,1\}$. $\hat{y}_k = 1$ if u_k is a depressed user, $\hat{y}_k = 0$ otherwise. y_k denotes a ground truth label.

3.2 Model Architecture

The overall architecture of HAN is shown in Figure 1. Given a set of tweets (\mathbb{X}) of a user, we first obtain embeddings of all tweets in \mathbb{X} using a pretrained language model. BERT-base-uncased (Devlin et al., 2019) is used to be in line with our strongest baseline (Zogan et al., 2021). Special tokens [CLS] and [SEP] are added at the beginning and at the end of each tweet x_{ϵ} , respectively. The padded sequence "[CLS] x_{ϵ} [SEP]" is fed into BERT. The vector representation at the [CLS] position of BERT output is used as the embedding of x_{ϵ} . We obtain an embedding matrix of all tweets in \mathbb{X} , denoted by T_0 . Formally,

$$T_0 = BERT(\mathbb{X}). \tag{1}$$

Similarly, we obtain an embedding matrix of all MCMs in \mathbb{M} , denoted by C_0 . Formally,

$$C_0 = BERT(\mathbb{M}). \tag{2}$$

Details about the acquisition of \mathbb{M} are described in Section 3.3.

HAN consists of l attention-based encoder layers. The i^{th} encoder layer is defined as $HAN_i(\cdot)$ (see Section 3.4 for details), where $i \in \{1, 2, \cdots l\}$. Given a query vector and a key matrix, $HAN_i(\cdot)$ yields an updated query vector and key matrix. Thus, given the query vector (v_{i-1}^t) of tweets (t) and the tweet embedding (key) matrix T_{i-1} in the $(i-1)^{th}$ layer, the updated v_i^t and T_i are given by

$$v_i^t, T_i = HAN_i^t(v_{i-1}^t, T_{i-1}).$$
 (3)

Similarly, given the query vector (v_{i-1}^c) of MCM (c) and the MCM embedding (key) matrix C_{i-1} in the $(i-1)^{th}$ layer, the updated v_i^c and C_i are given by

$$v_i^c, C_i = HAN_i^c(v_{i-1}^c, C_{i-1}).$$
 (4)

For the first layers of the first training step, the inputs v_0^t and v_0^c (trainable parameters) are randomly initialized. For the other training steps, v_0^t and v_0^c are values learned in the previous step.

Next, the output of the last layer of the tweet encoder (v_l^t) and that of the MCM encoder (v_l^c) are concatenated (\oplus) . The concatenated representation is fed to three feed-forward

²A metaphor is in italics.

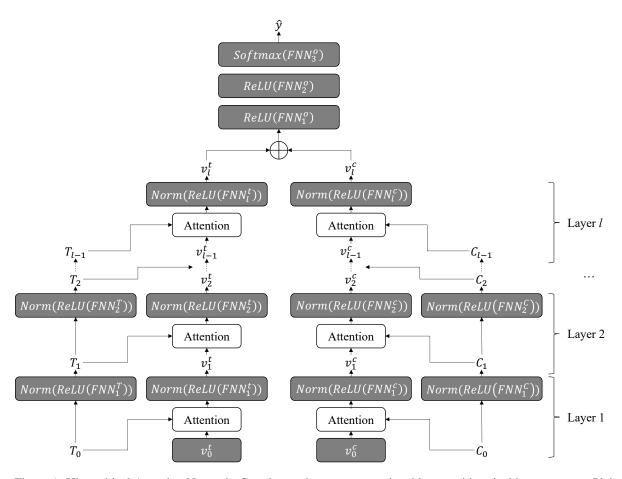


Figure 1: Hierarchical Attention Network. Grey boxes denote computational layers with trainable parameters. Plain text denotes input and output. T and C denote tweet and MCM embeddings, respectively.

neural networks (FNNs), denoted by $FNN^o(\cdot)$. The first two $FNN^o(\cdot)$ are activated by ReLU $(ReLU(\cdot))$ (Agarap, 2018). The last FNN, $FNN_3^o(\cdot)$, is activated by the Softmax. We do not change the size of the hidden state given by the outputs of the first two FNN layers. The last FNN layer projects the hidden state into a vector of the label size. Then, the probability of a predicted label (\hat{y}) is given by

$$h = ReLU(FNN^o(v_l^t \oplus v_l^c))_{\times 2} \tag{5}$$

$$\hat{y} = Softmax(FNN_3^o(h))), \tag{6}$$

where h is the hidden state after the first two (\times 2) FNNs. Cross-entropy loss is used to optimize the parameters in the model and is given by

$$\mathcal{L} = CrossEntropy(\hat{y}, y). \tag{7}$$

3.3 Concept mapping acquisition

Concept mapping acquisition process consists of three components: a) metaphor identification $(MI(\cdot))$ (Mao and Li, 2021), b) metaphor para-

phrasing $(MP(\cdot))$ (Mao et al., 2021) and c) concept mapping generation $(CG(\cdot))$ (Ge et al., 2022). These algorithms are used because they enable the end-to-end acquisition of MCM features without pre-processing and domain-specific knowledge. Here, we briefly introduce their algorithms, inputs and outputs. For the details, please refer to the original papers. Given a tweet (x_{ϵ}) comprising g tokens τ , i.e., $x_{\epsilon} = \{\tau_{\epsilon,1}, \tau_{\epsilon,2}, \cdots, \tau_{\epsilon,g}\}$. The metaphor identification module (MI) is a multitask-learning-based sequence tagging model, yielding a metaphor label sequence (r_{ϵ}) and a PoS label sequence (ρ_{ϵ}) defined by

$$r_{\epsilon}, \rho_{\epsilon} = MI(\mathbf{x}_{\epsilon}),$$
 (8)

where $r_{\epsilon} = \{r_{\epsilon,1}, r_{\epsilon,2}, \cdots, r_{\epsilon,g}\}$ and $\rho_{\epsilon} = \{\rho_{\epsilon,1}, \rho_{\epsilon,2}, \cdots, \rho_{\epsilon,g}\}$. $r_{\epsilon,j} \in \{\text{metaphor}, \text{literal}\}$ and $\rho_{\epsilon,j}$ is a Universal-Dependency-scheme-based PoS label, where $j \in \{1, 2, \cdots, g\}$ denotes the index of a token in \mathbb{x}_{ϵ} . To boost model performance, Mao and Li (2021) proposed a Gated Bridging Mechanism for soft-parameter sharing between the metaphor identification and PoS tagging tasks.

Next, given an identified metaphoric open-class word³ $\tau_{\epsilon,j}$ (i.e., one of verbs, nouns, adjectives and adverbs), the **metaphor paraphrasing** module first lemmatizes $\tau_{\epsilon,j}$ as $\tau_{\epsilon,j}^{\iota}$. Then, a pre-trained language model is used to select the best fit word ($\omega_{\epsilon,j}$) from a candidate set that consists of hypernyms and synonyms of $\tau_{\epsilon,j}^{\iota}$ in WordNet (Fellbaum, 1998) and their inflections with the same PoS. The best fit word denotes a candidate word that appears in the context and has the highest probability.

A probability is given by a masked word prediction of the pre-trained language model, which has been widely used in prompt-based zero-short learning tasks (Mao et al., 2022b). The best fit word $\omega_{\epsilon,j}$ is lemmatized as $\omega_{\epsilon,j}^{\iota}$, which is considered the lemma of the paraphrased metaphor $\tau_{\epsilon,j}$ in the context of x_{ϵ} . The above process is defined by

$$\omega_{\epsilon,j}^{\iota} = MP(\tau_{\epsilon,j}, \rho_{\epsilon,j}).$$
 (9)

Finally, the **concept mapping generation** module abstracts the source concept $(A_{\epsilon,j})$ from $\tau_{\epsilon,j}^{\iota}$ and the target concept $(B_{\epsilon,j})$ from $\omega_{\epsilon,j}^{\iota}$. Formally,

$$A_{\epsilon,j} = CG(\tau_{\epsilon,j}^{\iota}), \tag{10}$$

$$\mathbf{B}_{\epsilon,j} = CG(\omega_{\epsilon,j}^{\iota}). \tag{11}$$

 $CG(\cdot)$ is a knee algorithm (Satopaa et al., 2011) and a WordNet-based conceptualization method, proposed by Ge et al. (2022). It abstracts a word into a concept by looking up a hypernym that can cover the major senses of a word. After obtaining $A_{\epsilon,j}$ and $B_{\epsilon,j}$, the concept mapping is defined as

$$MCM_{\epsilon,j} = B_{\epsilon,j} \text{ IS } A_{\epsilon,j}.$$
 (12)

Ge et al. (2022) argued that Lakoff et al. (1991) summarized concept mappings with different patterns due to the subjectivity of annotators. We take the concept mappings given by Eq. 12, which follows one of the concept mapping principles of Lakoff et al. (1991) (see Section 2). We obtain all concept mappings in x_{ϵ} . If no metaphor is detected in x_{ϵ} , concept mapping is none for such a tweet. All concept mappings from all tweets of each user are collected, forming an MCM feature set (M) for depression detection.

3.4 Hierarchical attention network encoder

The HAN encoder $(HAN(\cdot))$ is based on scaled dot-product attention and FNNs. Attention mechanisms enable the model to identify input features

(i.e., tweets and MCMs) that are highly significant and useful for depression detection, thereby enhancing model explainability. FNNs allow feature embeddings to better fit the task via multiple nonlinear projections. Unlike self-attention (Vaswani et al., 2017), the feature information of our encoder is not shared with each other within each feature set, i.e., T_i and C_i in Eqs. 3 and 4. Thus, features fed to the last encoder layer (i.e., T_{l-1} and C_{l-1}) represent the features of individual inputs even after several non-linear projections. Important features are learned by query vectors. These are the main differences between our explainable encoder and other classical black-box-like encoders, e.g., LSTM, BiLSTM, GRU (Cho et al., 2014), BiGRU and Transformer (Vaswani et al., 2017), hidden states of which cannot be easily disentangled after

Given a query vector $(q_{i-1} \in \mathbb{R}^{1 \times d})$ and a key matrix $(K_{i-1} \in \mathbb{R}^{o \times d})$ in the $(i-1)^{th}$ layer, where d denotes an embedding size and o denotes the number of input features, attention weights $(w_i \in \mathbb{R}^{1 \times o})$ in the i^{th} layer are given by

$$w_i = Softmax\left(\frac{q_{i-1} \otimes K_{i-1}^{\mathsf{T}}}{\sqrt{d}}\right), \qquad (13)$$

where \otimes denotes matrix product. The query vector $(q_i \in \mathbb{R}^{1 \times d})$ in the i^{th} layer is given by the weighted sum of the vectors in K_{i-1} and a nonlinear projection. Formally,

$$q_i = LN(ReLU(FNN_i^{query}(w_i \otimes K_{i-1}))), (14)$$

where $LN(\cdot)$ denotes layer normalization (Ba et al., 2016). The key matrix $(K_i \in \mathbb{R}^{o \times d})$ in the i^{th} layer is defined by

$$K_i = LN(ReLU(FNN_i^{key}(K_{i-1}))).$$
 (15)

The input and output of the HAN encoder have the same size. For the tweet content encoder, q, K and o denote a tweet query vector (v^t) , a tweet embedding matrix (T) and the number of tweets (n), respectively. For the MCM encoder, q, K, and o denote an MCM query vector (v^c) , an MCM embedding matrix (C) and the number of MCMs (s), respectively.

We use the attention weights from the last (the l^{th}) encoder layer as the final representation of tweet contents and MCMs. w_l shows important inputs that have higher attention weights for the

³Closed-class words are not paraphrased because they do not convey much semantic information in their context.

Dataset	Total #	of tweets	Mean # of tweets per user			
	Positive	Negative	Positive	Negative		
D1	156,013	153,328	72	75		
D2	151,538	119,188	71	58		
D3	142,057	118,611	66	58		
D4	143,725	124,925	66	61		
D5	148,039	134,700	69	66		

Table 1: Statistics of the five randomly sampled datasets. The number of positive users and that of negative users are 2,159 and 2,049 for all the datasets.

depression status prediction of a user. Analysis results of attention weights to demonstrate model explainability are described in Section 5.5.

4 Experiments

4.1 Datasets and pre-processing

Table 1 presents the statistics of the datasets used in our experiments. We use a publicly available Twitter dataset, called MDL (Shen et al., 2017), which was designed for depression detection. In this dataset, Twitter users, who have posted tweets containing pre-defined patterns (i.e., I'm/I was/I am/I've been diagnosed depression), were labeled as depressive (i.e., positive). Those who never posted any tweet containing the term "depress" were labeled as users not suffering from depression (i.e., negative). Due to the updates of MDL over time, its statistics varies across existing works which used it for their experiments (Gui et al., 2019; Lin et al., 2020; Zogan et al., 2021). We argue that the model of Zogan et al. (2021) is the most comparable to our model as regards architecture and features, e.g., employing two independent encoders to encode textual features from multiple sources. To make our results comparable with this work, 2,159 positive and 2,049 negative users are randomly sampled from the latest version of MDL. For a fair comparison, we generate five datasets with randomly selected users. 60%, 20% and 20% of the full dataset are used for train, validation and test sets, respectively, which results in 2,524 users in a train set and 842 users in each of validation and test sets. We exclude tweets with less than 4 tokens because they are less informative. URLs and mentions are removed because they are likely to introduce noise (Gao et al., 2020).

4.2 Baselines

We compare our model with three depression detection baselines.

Model	P	R	F1	Acc.
Gui et al. (2019)	0.900	0.901	0.900	0.900
Lin et al. (2020)	0.903	0.870	0.886	0.884
Zogan et al. (2021)	0.909	0.904	0.912	0.901
HAN _{ours} -Avg _{D1-D5}	0.975	0.969	0.972	0.971
D1	0.981	0.965	0.973	0.973
D2	0.988	0.956	0.972	0.971
D3	0.972	0.972	0.972	0.971
D4	0.968	0.970	0.969	0.968
D5	0.964	0.981	0.972	0.971

Table 2: Depression detection results. Our model result is averaged over the five testing sets (D1-D5).

- Gui et al. (2019): A reinforcement-learningbased model based on cooperative multi-agent policy gradients. Tweet texts and images are encoded using GRUs and VGGNets, respectively.
- Lin et al. (2020): A model comprising a CNN and a BERT for learning images and texts, respectively. The final representation of inputs is obtained via low-rank multimodal fusion.
- Zogan et al. (2021): A model jointly learning tweet texts and user behavior using CNNs and Bi-GRUs. BERT-base and BART-large are used for tweet text modeling.

We do not benchmark the work by Zhang et al. (2021) because their model was designed for classifying different types of mental disorders. Besides, their model (i.e., CNNs+BiLSTMs) is similar to the architecture proposed by Zogan et al. (2021).

4.3 Setups

We employ two HAN encoder layers (i.e., l =2). The maximum input length (i.e., the maximum numbers of tweets and MCMs per user) is set to 200. The batch size (i.e., the number of users per batch) is 64. Dropout rates for query vectors and key matrices are set to 0.2. The learning rate and weight decay of the Adam optimizer (Kingma and Ba, 2015) are set to 1e-4 and 1e-5, respectively. BERT-base-uncased is used to obtain tweet and MCM embeddings. The model is trained with a GeForce GTX 1080 Ti GPU with CUDA 9.2 (NVIDIA et al., 2020) and PyTorch 1.7.1 (Paszke et al., 2019). Following our baselines, four performance metrics are adopted in our experiments: accuracy (Acc.), precision (P), recall (R) and F1 score (F1). P, R and F1 are computed with respect to the positive class, i.e., depressive.

Model F1 on MDL-validation					F1 on IMDL-validation							
Model	D1	D2	D3	D4	D5	Avg	D1	D2	D3	D4	D5	Avg
HAN	0.985	0.960	0.971	0.976	0.975	0.973	0.939	0.911	0.933	0.927	0.931	0.928
HAN-MCM	0.972	0.947	0.963	0.967	0.962	0.962	0.914	0.897	0.914	0.905	0.918	0.909
Δ	0.013	0.013	0.008	0.009	0.013	0.011	0.025	0.014	0.019	0.022	0.014	0.019

Table 3: Ablation study results on validation sets, measured by F1 score. Δ is defined by $F1_{\text{HAN}} - F1_{\text{HAN-MCM}}$.

5 Results

5.1 Classification performance

As shown in Table 2, our proposed model advances SOTA performance for all of the five datasets. HAN achieves an average F1 score of 97.2% and an accuracy of 97.1%. The comparison results show that HAN yields the increases of 6.0% and 7.0% in F1 score and accuracy over the strongest baseline model (Zogan et al., 2021), respectively. We observe that performance is almost identical for different randomly sampled datasets (i.e., D1-5), which shows that HAN is robust to different characteristics of users on Twitter.

5.2 Ablation study

A set of exploratory experiments is conducted to study the relative contribution of MCMs in our model. To this end, we generate a variation of MDL, called Implicit Twitter Depression Data (IMDL), by removing explicit linguistic cues for depression (i.e., "I'm/I was/I am/I've been diagnosed depression" and words containing "depress", "anxiety", "bipolar" and "disorder") from all tweets. We evaluate our full model (HAN) and HAN without the MCM encoder, called HAN-MCM, using both MDL and IMDL. Table 3 shows average F1 scores achieved with the validation sets. Overall, HAN and HAN-MCM achieve higher performance on MDL than on IMDL in terms of F1 score. This verifies our hypothesis that the removal of explicit linguistic cues for depression from tweets makes the task more difficult. The ablation study of the internal baseline model (i.e., HAN-MCM) proves that MCMs can provide additional information effective in identifying depressive users.

For MDL, HAN outperforms HAN-MCM by 1.1%. It is worth noting that the performance difference is slightly larger for IMDL (1.9%), which indicates that MCMs can provide effective complementary evidence when no explicit cues for depression exist in tweets. The above experiments on both datasets demonstrate the usefulness of understanding MCMs in identifying depressive users.

# of HAN layers	1	2	4	8
MDL D1 validation	0.542	0.985	0.983	0.979

Table 4: F1 scores for different numbers of encoder layers.

5.3 Hyperparameter analysis

The major hyperparameter of HAN is the number of encoder layers (i.e., l). We experiment with different values (i.e., 1, 2, 4 and 8) for the MDL D1 validation set. Table 4 shows that the best F1 score is achieved when l is set to 2. Using more than two layers does not reap benefits of an increase in model performance.

5.4 Encoder benchmarking

To prove the effectiveness of our HAN encoder, we compare it with six widely used encoders: LSTM, BiLSTM, GRU, BiGRU, TF-first and HAN-TF. HAN encoders are replaced with each of them in our framework. For LSTM and GRU, the final representation of input features is the hidden state of the last token. For BiLSTM and BiGRU, the concatenation of the forward and backward hidden states of the last and first tokens is used. TF-first and HAN-TF are encoders based on Transformer. In TF-first, Transformer is used as an encoder.

The hidden state of the first input instance⁴ (a tweet or an MCM) of each user is used by Eq. 5. In HAN-TF, we use Transformer to replace the input matrix projection layer (i.e., FNN in Eq. 15) of HAN encoders. The size of the input and output hidden states of each encoder is set to 768, which is in line with that of BERT-base-uncased. The size of FNNs and the number of heads in Transformer are 768 and 8, respectively. The other hyperparameters remain the same. CNNs are not used as a baseline because they need to be used with other encoders to learn context dependencies (Wang et al., 2016; Rhanoui et al., 2019).

⁴We experimented with different fusion methods (e.g., summation, average and linear transformation of concatenated representations) and found that using the hidden state of the first input instance works best.

	LSTM	BiLSTM	GRU	BiGRU	TF-first	HAN-TF	HAN
F1 on MDL D1 val. ↑	0.966	0.965	0.961	0.959	0.898	0.976	0.985
# of param. per layer ↓	4.72M	9.45M	3.54M	7.09M	3.55M	4.14M	1.18M

Table 5: Comparison results of different encoder layers. \uparrow denotes that the higher the value is, the better the model is. \downarrow denotes that the lower the value is, the better the model is.

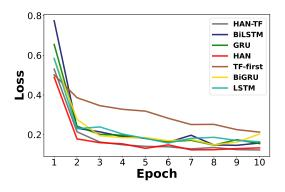


Figure 2: Training loss curves for different encoders obtained using the MDL D1.

Table 5 shows F1 scores achieved with the MDL D1 validation set and the number of parameters per encoder layer. HAN encoder achieves better results than all the baseline encoders on our task in terms of F1 score. HAN and HAN-TF outperform LSTM by 1.9% and 1.0%, respectively. Although HAN and HAN-TF achieve comparable performance, it is worth noting that using Transformer instead of FNNs in the HAN encoder significantly increases the number of parameters (+2.96M). The number of parameters of the HAN encoder is the smallest among all the encoders. The parameter size of HAN is just a third of that of the second smallest encoder (GRU).

Figure 2 shows training loss curves for different encoders plotted using the MDL D1. HAN (the red line) converges faster than the other encoders. Overall, the experiments on different encoders prove that HAN has advantages over the others in terms of effectiveness and efficiency.

5.5 Explainability demonstration

Figure 3 visualizes the attention weights (w_l given by Eq. 13) for tweets posted by two users with depression and MCMs in their tweets. As shown in the figure, HAN can selectively focus on the most important and useful tweets and metaphors by progressively refining feature maps. Attention weights are useful for justifying the decision-making mechanism of HAN because they quantitatively describe how much each tweet and MCM contributes to

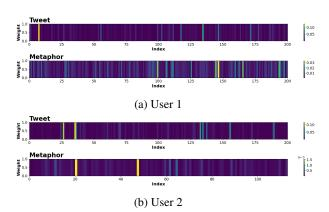


Figure 3: Visualization of attention weights for two depressed users. The lighter the color bar of an instance (tweet or MCM) is, the higher its attention weight is.

User	Tweet	Metaphor
	1. I hate how I can't tell if I have allergies or I'm getting sick.	1. LEVEL IS IMPORTANCE
	2. get better, I love you	2. PERSON IS EXTREMITY
	3. I'm slightly allergic to cats	3. SITUATION IS HAPPENING
	but I still have them and I don't	
1	CARE IF I SNEEZE 4. I'm having a bad night	4. ATHLETE IS AREA
	5. So I'm so nervous for my	5. MORPHEME IS EXTREMITY
	MAC interview tomorrow but I	J. MORI HEME IS EXTREMIT I
	know I'll do great. Everything	
	will be okay	
	1. Today is not a good day:	1. CONCERN IS STATE
	Driver, teen shot to death after	
	vehicle hits and kills -year-old 2. Autistic th Grader Assaulted	2
	by School Cop, Now He is a	2. POSITION IS DISAPPEAR-
	Convicted Felon	ANCE
2	3. Thank you Father, GM FB!	3. LEVEL IS IMPORTANCE
2	I gotta start taking My butt to	
	bed at night, woke late again	
	4. Cellphone Video Surfaces	4. FEELING IS ILL_HEALTH
	Showing Moments After Police	
	Shot -Year-Old Boy in the Back	5 . pmvp. cm to cuppopm
	5. Freddie Gray dies one week after Baltimore arrest	5. ARTIFACT IS SUPPORT
	and Daminore difest	

Table 6: The top 5 tweets and metaphors, selected based on attention weights, for two sample users.

a predicted label (see Eq. 14). Higher attention weights denote greater utility of tweets and MCMs in detecting depression. Table 6 shows the top 5 tweets and MCMs, ranked according to the attention weights learned during training, for two sample users. User 1 tends to use negative expressions to describe personal feelings, state and emotions such as "bad", "sick", "hate" and "nervous".

The user also uses positive expressions, such as "I'll do great" and "everything will be ok". Such

tweets, however, tend to express self-soothing for negative events. User 2 tends to repost tragic news and add personal comments. The two depressed users show different behaviors on social media, e.g., self-soothing and quoting tragic news. The listed MCMs in Table 6 show that both sample users have the same MCM in their tweets, i.e., LEVEL IS IMPORTANCE. The conceptual projection from LEVEL to IMPORTANCE may exacerbate depression because LEVEL simply refers to "a position on a scale of intensity or amount or quality", whereas IMPORTANCE normally refers to a subjective feeling about "the worthy of note" (Fellbaum, 1998).

The imageability of IMPORTANCE may increase stress and anxiety, and thus arouse more depressive feelings (Vedhara et al., 2003). For example, there is a tweet saying that "If a transgender student is bullied, they are put at a greater risk of suicide" posted by a depressed user in the dataset (Shen et al., 2017). In this tweet, "greater" is metaphorical. Its contextual meaning refers to a higher risk. "High" is one of the manifestations of the target concept LEVEL. However, the literal imageability of "great" likely refers to the source concept IM-PORTANCE, e.g., "a great work of art" (Fellbaum, 1998). Thus, the metaphorical expression in the sample tweet also implies that the "risk of suicide" is high and important, which probably increases the subject's nervousness because of their perception about the importance of the risk. We also find that a metaphoric term "great" is common in the MCM LEVEL IS IMPORTANCE and its associated tweets posted by depressed users.

This case study demonstrates that we can further discover common MCMs and metaphorical language patterns among depressed individuals using our proposed model. In general, we argue that HAN is potentially useful for identifying depressed individuals and analyzing different types of such individuals, their cognition and risk factors.

6 Ethical Considerations

This research work was conducted based on a public dataset published by Shen et al. (2017). We solely used textual content for concept mapping acquisition, training, and evaluating the model. We did not leverage any information related to user profiles. We oppose the use of our model in any breach of data security, privacy protection, and ethics.

7 Conclusion

While most deep learning architectures for depression detection left the impact of different input features on model performance inexplicable, our work attempted to interpret what was going on in the model and justify model predictions. We proposed an attention-based encoder to better understand decision-making process for depression detection. We introduced novel metaphor concept mapping features into our model to investigate how depressed people describe their emotions and experiences. Our extensive experiments and comparative evaluations showed that our model could achieve SOTA performance. An ablation study proved the advantage of utilizing metaphors in depression detection. We argue that a better understanding of metaphors associated with depression can enhance interpretability and help health professionals provide tailored, timely therapy to patients. In future research, we plan to conduct a large-scale study to categorize different characteristics of depression using users' metaphorical and cognitive expressions.

Acknowledgments

We appreciate Rekha Samrajyutha Sajja and Shreyas Nagesh for evaluating metaphor concept mappings. We also appreciate reviewers and Frank Guerin for the constructive comments.

References

Abien Fred Agarap. 2018. Deep learning using rectified linear units (ReLU). arXiv preprint arXiv:1803.08375.

Luna Ansari, Shaoxiong Ji, Qian Chen, and Erik Cambria. 2022. Ensemble hybrid learning methods for automated depression detection. *IEEE Transactions on Computational Social Systems*, pages 1–9.

Mario Ezra Aragon, Adrian Pastor Lopez-Monroy, Luis-Carlos Gonzalez Gonzalez-Gurrola, and Manuel Montes. 2021. Detecting mental disorders in social media through emotional patterns-the case of anorexia and depression. *IEEE Transactions on Affective Computing*.

Jimmy Lei Ba, Jamie Ryan Kiros, and Geoffrey E Hinton. 2016. Layer normalization. *arXiv preprint arXiv:1607.06450*.

D Bollegala and E Shutova. 2013. Metaphor interpretation using paraphrases extracted from the web. *PLoS ONE*, 8(9).

- Xin Chen, Zhen Hai, Suge Wang, Deyu Li, Chao Wang, and Huanbo Luan. 2021. Metaphor identification: A contextual inconsistency based neural sequence labeling approach. *Neurocomputing*, 428:268–279.
- Raymond Chiong, Gregorious Satia Budhi, and Sandeep Dhakal. 2021. Combining sentiment lexicons and content-based features for depression detection. *IEEE Intelligent Systems*, 36(6):99–105.
- Chun Yueh Chiu, Hsien Yuan Lane, Jia Ling Koh, and Arbee LP Chen. 2021. Multimodal depression detection on instagram considering time interval of posts. *Journal of Intelligent Information Systems*, 56(1):25–47.
- Kyunghyun Cho, Bart van Merriënboer, Caglar Gulcehre, Dzmitry Bahdanau, Fethi Bougares, Holger Schwenk, and Yoshua Bengio. 2014. Learning phrase representations using RNN encoder—decoder for statistical machine translation. In *Proceedings of the 2014 Conference on Empirical Methods in Natural Language Processing (EMNLP)*, pages 1724—1734.
- Minjin Choi, Sunkyung Lee, Eunseong Choi, Heesoo Park, Junhyuk Lee, Dongwon Lee, and Jongwuk Lee. 2021. MelBERT: Metaphor detection via contextualized late interaction using metaphorical identification theories. In *Proceedings of the 2021 Conference of the North American Chapter of the Association for Computational Linguistics: Human Language Technologies*, pages 1763–1773.
- Marta Coll-Florit, Salvador Climent, Marco Sanfilippo, and Eulàlia Hernández-Encuentra. 2021. Metaphors of depression. Studying first person accounts of life with depression published in blogs. *Metaphor and Symbol*, 36(1):1–19.
- Yaping Deng, Lu Wang, Hao Jia, Xiangqian Tong, and Feng Li. 2019. A sequence-to-sequence deep learning architecture based on bidirectional GRU for type recognition and time location of combined power quality disturbance. *IEEE Transactions on Industrial Informatics*, 15(8):4481–4493.
- Jacob Devlin, Ming-Wei Chang, Kenton Lee, and Kristina Toutanova. 2019. BERT: Pre-training of deep bidirectional transformers for language understanding. In *Proceedings of the 2019 Conference of NAACL-HLT*, pages 4171–4186, Minneapolis, Minnesota. Association for Computational Linguistics.
- Christiane Fellbaum. 1998. WordNet: An Electronic Lexical Database. Bradford Books.
- Jie Gao, Sooji Han, Xingyi Song, and Fabio Ciravegna. 2020. RP-DNN: A tweet level propagation context based deep neural networks for early rumor detection in social media. In *Proceedings of The 12th Language Resources and Evaluation Conference*, pages 6094–6105, Marseille, France. European Language Resources Association.

- Mengshi Ge, Rui Mao, and Erik Cambria. 2022. Explainable metaphor identification inspired by conceptual metaphor theory. In *Proceedings of AAAI*, pages 10681–10689.
- Tao Gui, Liang Zhu, Qi Zhang, Minlong Peng, Xu Zhou, Keyu Ding, and Zhigang Chen. 2019. Cooperative multimodal approach to depression detection in twitter. In *Proceedings of the AAAI conference on Artificial Intelligence*, volume 33, pages 110–117.
- Sharath Chandra Guntuku, David B Yaden, Margaret L Kern, Lyle H Ungar, and Johannes C Eichstaedt. 2017. Detecting depression and mental illness on social media: An integrative review. *Current Opinion in Behavioral Sciences*, 18:43–49.
- Sepp Hochreiter and Jürgen Schmidhuber. 1997. Long short-term memory. *Neural computation*, 9(8):1735–1780
- Shaoxiong Ji, Tianlin Zhang, Luna Ansari, Jie Fu, Prayag Tiwari, and Erik Cambria. 2022. Mental-BERT: Publicly available pretrained language models for mental healthcare. In *Proceedings of The 13th Language Resources and Evaluation Conference*, pages 7184–7190.
- Diederik P Kingma and Jimmy Ba. 2015. Adam: A method for stochastic optimization. In *Proceedings* of the International Conference on Learning Representations.
- Richard R Kopp. 2013. *Metaphor therapy: Using client generated metaphors in psychotherapy.* Routledge.
- George Lakoff, Jane Espenson, and Alan Schwartz. 1991. *Master Metaphor List*, 2nd edition. University of California at Berkeley.
- George Lakoff and Mark Johnson. 1980. *Metaphors We Live by*. University of Chicago press.
- Yann LeCun, Bernhard Boser, John S Denker, Donnie Henderson, Richard E Howard, Wayne Hubbard, and Lawrence D Jackel. 1989. Backpropagation applied to handwritten zip code recognition. *Neural computation*, 1(4):541–551.
- Chenhao Lin, Pengwei Hu, Hui Su, Shaochun Li, Jing Mei, Jie Zhou, and Henry Leung. 2020. Sensemood: Depression detection on social media. In *Proceedings of the 2020 International Conference on Multimedia Retrieval*, pages 407–411.
- Qian Liu, Jie Lu, Guangquan Zhang, Tao Shen, Zhihan Zhang, and Heyan Huang. 2021. Domain-specific meta-embedding with latent semantic structures. *Information Sciences*, 555:410–423.
- Rui Mao and Xiao Li. 2021. Bridging towers of multitask learning with a gating mechanism for aspect-based sentiment analysis and sequential metaphor identification. In *Proceedings of the 35th AAAI Conference on Artificial Intelligence*, pages 13534–13542.

- Rui Mao, Xiao Li, Mengshi Ge, and Erik Cambria. 2022a. MetaPro: A computational metaphor processing model for text pre-processing. *Information Fusion*, 86-87:30–43.
- Rui Mao, Chenghua Lin, and Frank Guerin. 2018. Word embedding and WordNet based metaphor identification and interpretation. In *Proceedings of the 56th Annual Meeting of the Association for Computational Linguistics*, volume 1, pages 1222–1231.
- Rui Mao, Chenghua Lin, and Frank Guerin. 2019. Endto-end sequential metaphor identification inspired by linguistic theories. In *Proceedings of the 57th Annual Meeting of the Association for Computational Linguistics*, pages 3888–3898.
- Rui Mao, Chenghua Lin, and Frank Guerin. 2021. Interpreting verbal metaphors by paraphrasing. *arXiv* preprint arXiv:2104.03391.
- Rui Mao, Qian Liu, Kai He, Wei Li, and Erik Cambria. 2022b. The biases of pre-trained language models: An empirical study on prompt-based sentiment analysis and emotion detection. *IEEE Transactions on Affective Computing*, pages 1–11.
- Zachary J Mason. 2004. CorMet: A computational, corpus-based conventional metaphor extraction system. *Computational linguistics*, 30(1):23–44.
- NVIDIA, Péter Vingelmann, and Frank H.P. Fitzek. 2020. CUDA, release: 9.2.148.
- Adam Paszke, Sam Gross, Francisco Massa, Adam Lerer, James Bradbury, Gregory Chanan, Trevor Killeen, Zeming Lin, Natalia Gimelshein, Luca Antiga, Alban Desmaison, Andreas Kopf, Edward Yang, Zachary DeVito, Martin Raison, Alykhan Tejani, Sasank Chilamkurthy, Benoit Steiner, Lu Fang, Junjie Bai, and Soumith Chintala. 2019. PyTorch: An imperative style, high-performance deep learning library. In *Advances in Neural Information Processing Systems 32*, pages 8024–8035. Curran Associates, Inc.
- Guozheng Rao, Yue Zhang, Li Zhang, Qing Cong, and Zhiyong Feng. 2020. MGL-CNN: A hierarchical posts representations model for identifying depressed individuals in online forums. *IEEE Access*, 8:32395–32403.
- Maryem Rhanoui, Mounia Mikram, Siham Yousfi, and Soukaina Barzali. 2019. A CNN-BiLSTM model for document-level sentiment analysis. *Machine Learning and Knowledge Extraction*, 1(3):832–847.
- Kumarasan Roystonn, Wen Lin Teh, Ellaisha Samari, Laxman Cetty, Fiona Devi, Shazana Shahwan, Nisha Chandwani, and Mythily Subramaniam. 2021. Analysis and interpretation of metaphors: Exploring young adults' subjective experiences with depression. *Qualitative Health Research*, 31(8):1437–1447.

- Ville Satopaa, Jeannie Albrecht, David Irwin, and Barath Raghavan. 2011. Finding a "kneedle" in a haystack: Detecting knee points in system behavior. In *International conference on distributed computing systems workshops*, pages 166–171. IEEE.
- Mike Schuster and Kuldip K Paliwal. 1997. Bidirectional recurrent neural networks. *IEEE Transactions on Signal Processing*, 45(11):2673–2681.
- Guangyao Shen, Jia Jia, Liqiang Nie, Fuli Feng, Cunjun Zhang, Tianrui Hu, Tat-Seng Chua, and Wenwu Zhu. 2017. Depression detection via harvesting social media: A multimodal dictionary learning solution. In *IJCAI*, pages 3838–3844.
- Ekaterina Shutova, Lin Sun, Elkin Darío Gutiérrez, Patricia Lichtenstein, and Srini Narayanan. 2017. Multilingual metaphor processing: Experiments with semi-supervised and unsupervised learning. *Computational Linguistics*, 43(1):71–123.
- Ellen Y Siegelman. 1993. *Metaphor and Meaning in Psychotherapy*. Guilford Press.
- Karen Simonyan and Andrew Zisserman. 2014. Very deep convolutional networks for large-scale image recognition. In *Proceedings of the International Conference on Learning Representations*.
- Ashish Vaswani, Noam Shazeer, Niki Parmar, Jakob Uszkoreit, Llion Jones, Aidan N Gomez, Łukasz Kaiser, and Illia Polosukhin. 2017. Attention is all you need. *Advances in neural information processing systems*, 30.
- Kav Vedhara, Jeremy Miles, Paul Bennett, Sue Plummer, Deborah Tallon, Emily Brooks, Lone Gale, Katherine Munnoch, Christa Schreiber-Kounine, Clare Fowler, et al. 2003. An investigation into the relationship between salivary cortisol, stress, anxiety and depression. *Biological psychology*, 62(2):89–96.
- Jin Wang, Liang-Chih Yu, K Robert Lai, and Xuejie Zhang. 2016. Dimensional sentiment analysis using a regional CNN-LSTM model. In *Proceedings of the 54th annual meeting of the association for computational linguistics*, pages 225–230.
- Le Yang, Dongmei Jiang, and Hichem Sahli. 2018. Integrating deep and shallow models for multi-modal depression analysis—hybrid architectures. *IEEE Transactions on Affective Computing*, 12(1):239–253.
- Dongyu Zhang, Nan Shi, Ciyuan Peng, Abdul Aziz, Wenhong Zhao, and Feng Xia. 2021. MAM: A metaphor-based approach for mental illness detection. In *International Conference on Computational Science*, pages 570–583. Springer.
- Hamad Zogan, Imran Razzak, Shoaib Jameel, and Guandong Xu. 2021. DepressionNet: A novel summarization boosted deep framework for depression detection on social media. *arXiv* preprint arXiv:2105.10878.